# MESO Interferometry Applications

# Metrology solution Simpler, faster & more robust

Insensitive to vibrations At-wavelength metrology Parallel optics testing





# MESO -

New metrology solution for easy at-wavelength testing of flat surfaces in any environment

MESO is the perfect tool for the characterization of:

- + Parallel Optics
- + Screens
- + Filters, dichroics
- + Mirrors
- + Beamsplitters
- + Windows, substrates
- + Corner cubes
- + Crystals
- + Rods, disks
- + Glass wafers
- + Displays
- + Machined surfaces
- + Windshields
- + Prisms
- + Large lenses
- + Optical systems, beam expanders

## **APPLICATIONS**

- + In situ process control
- + Thin Parallel Optics characterization
- + Transmitted wavefront quality (TWE)
- + Surface shape & flatness measurement (RWE)
- + Large optics testing
- + Wedge measurement

### **FEATURES**

+ Insensitive to vibrations thanks to fast single shot acquisition and the lack of need for a reference arm for comparison. It allows for a standalone setup compatible with shop floor metrology!

+ At-wavelength sample testing due to its achromatic system embedding up to 4 light sources, automatically controlled by the User Interface.

+ Insensitive to reflections from the back surface of the sample thanks to a unique patent pending method.

No surface preparation of the sample is needed, avoiding added steps that could disturb the metrology and put the sample at risk.

+ Smart maintenance: On-site user install or replacement of sources with no opening of optical areas and no realignment needed.



# **SPECIFICATIONS\***

#### **OPERATING SPECS**

Phase point resolution Minimum exposure time Calibrated range Working output wavelengths Output polarization Operating system & software

#### **OPTICAL SPECS**

Optical configuration Test beam diameters

Optical axis

#### MISC

Dimensions (Height x Width x Length) Weight Mounting configuration Camera Interface Warranty Vibration isolation Compressed air Sample reflectivity Sample min. thickness RMS wavefront repeatability\*\* Accessories

#### <sup>\*\*</sup> From a set of 36 measurements on a Ø4" diameter flat mirror, each of them averaged 16 times, a synthetic reference is defined by the mean of the 18 odd measurements.

The RMS wavefront repeatability is then defined by the mean RMS difference plus 2x the standard deviation of the difference between the 18 even measurements and the synthetic reference.


\*Subject to changes without further notice

#### VIS VERSION

680 x 500 27 ms 405 nm to 830 nm 405, 488, 520, 635, 785, 830 nm custom optional linear, circular Windows 10 & 11, WAVESURF<sup>™</sup> acquisition control & analysis software

double-pass optical zoom from 1.5" (38.1 mm) up to 6" (152 mm) 4.25" (108 mm)

29.6 x 31 x 78.9 cm<sup>3</sup> 27 kg horizontal or vertical 4096 x 3000 pixels, 10 bits USB 3.0 1 year system & laser standard, extendable not necessary not necessary 1% - 100 %, no attenuation required 100 µm 1 nm High performance Dell<sup>™</sup> computer 24″ touchscreen

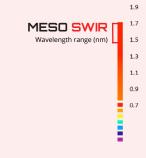


#### SWIR VERSION

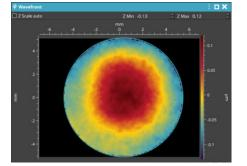
160 x 128 37 ms 1050 nm to 1700 nm 1050, 1300, 1550 nm custom optional linear, circular Windows 10 & 11, WAVESURF<sup>™</sup> acquisition control & analysis software

double-pass optical zoom from 1.5" (38.1 mm) up to 6" (152 mm) 4.25" (108 mm)

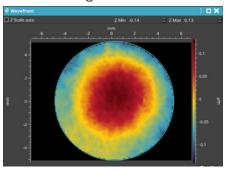
29.6 x 31 x 78.9 cm<sup>3</sup> 27 kg horizontal or vertical 640 x 512 pixels, 10 bits USB 3.0 1 year system & laser standard, extendable not necessary not necessary 1% - 100 %, no attenuation required 100 µm 1 nm High performance Dell<sup>™</sup> computer 24" touchscreen



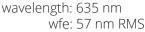
# ACHROMATISM

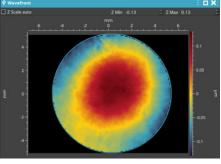


wavelength: 402 nm wfe: 53 nm RMS



Plane optics measured on Ø4" diameter at 3 wavelengths: wavefront error variation is less than 4 nm RMS (<1/150)





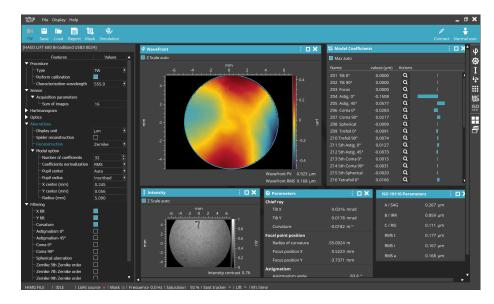
#### wavelength: 785 nm wfe: 57 nm RMS

## **SOFTWARE**

#### WAVESURF™

Easy-to-use interface

WAVESURF<sup>™</sup> allows operators and engineers in manufacturing environments to perform wavefront and surface characterization of flat optics and large lenses with just a few clicks. Scripted testing procedures guide users through all the steps. It makes control easy, automated and error-proof.



- + Touchscreen interface control
  + Scripted testing procedures guide the user through all the steps
  + Automated control of up to 4 embedded wavelengths
- + Automated control of test diameter (optical zoom)
- + Complete automated test report
- + ISO10110 standard compliance
- + Data format compatible with CODE V^ ${\ensuremath{^{\otimes}}}$  and MetroPro $^{\ensuremath{^{\top\!\!\!\!M}}}$

# WHITE PAPERS

+ Shop floor measurement: vibration-proofed solutions for optical metrology

+ At-wavelength metrology for optical systems and surfaces

+ Parallel optics testing: simultaneous characterization of both optical faces in laboratory and manufacturing conditions

# **CONTACT US**

#### Imagine Optic Headquarters 18, rue Charles de Gaulle 91400 ORSAY · France Phone +33 (0)1 64 86 15 60

sales@imagine-optic.com

