

CAM SQUARED

M2 meter
The smart one

Compact
Alignment-Free
Ultra short measurement cycle





CAM SQUARED +

A great choice for almost any lab or industrial application, the CAM SQUARED is Imagine Optic's innovative answer to the need for laser quality testing and M² measurement.

Finally an M2 meter as easy and quick to set up as a beam profiler.

APPLICATIONS

Laser beam quality testing is of utmost importance in many laserbased applications where beam waist and beam divergence matter:

- + Manufacturing, machining, welding for fluence
- + Imaging, for resolution
- + Fiber optics, for coupling
- + Free space optical communications and laser radar systems (LIDAR) for better propagation through turbulent atmosphere.

CAM SQUARED performs multiple measurements: M², divergence, focus diameter, waist position, Rayleigh length, thermal effects.

FEATURES

- + **ISO 11146 standard compliant**. The measurement of intensity combined with phase allows to generate 10 to ∞ of intensity frames from which is calculated the M^2 factor, such as described in the ISO 11146 standard.
- + **Self aligned**. CAM SQUARED requires no alignment, making setup quick and easy.
- + **Short measurement cycle**. CAM SQUARED requires no translation, making measurement cycle very short and the solution perfectly adapted to pulsed lasers and dynamic applications.
- + **Optics free**. As no mirrors nor lenses are necessary, there are no optics introducing aberrations which impair the beam quality. There are also no coatings limiting the range of use of the sensor.
- + SM1 thread on the front of the sensor for easy mounting of optical densities in order to adapt to the power of the laser to be tested.









SPECIFICATIONS*

OPERATING SPECS

	M	L	XL / XXL (on request)	SWIR
Aperture dimensions	4.5 x 3.7 mm ²	6.9 x 5.1 mm ²	13.8 x 10.2 / 22 x 22 mm ²	9.3 x 7.4 mm ²
Recommended beam diameter min. @ 1/e ² (min. @ 1/e ³)	0.7 mm (0.8 mm)	0.7 mm (0.8 mm)	0.7 mm / 1,2 mm (0.8 mm / 1.4 mm)	1.6 mm (1.9 mm)
max. @ 1/e ² (max. @ 1/e ³)	3 mm (3.6 mm)	4.2 mm (5 mm)	8.2 mm / 17.8 mm (10.1 mm / 21.9 mm)	6 mm (7.3 mm)
Maximum acquisition frequency	125 Hz (USB 3.0) 30 Hz (GigE)	55 Hz (USB 3.0) 30 Hz (GigE)	30 Hz (USB 3.0) / 10 Hz (10GigE)	150 Hz (USB 3.0) 49 Hz (GigE)
Wavelength range	350 - 1100 nm 900 - 1700 nm			
Minimum power	0.15 nW 0.15 nW / 0.7 nW		0.3 pW	
External trigger	TTL signal			
Operating system	Windows 10 & 11			
Measurement cycle time	~ ms typically, depending on settings			
Travel range	not limited by translation stage			
Typical M ² accuracy	5%			
Pulsed sources	full compatibility			
Damage thresholds	50 mW / cm ² in CW mode			
	50 uJ / cm² in Pulsed mode			

MISC

Dimensions (Height x Width x Length)	50 x 50 x 55 mm ³	56 x 56 x 60 mm ³ / TBD	70 x 70 x 71 mm ³	
Weight for USB version	200 g	200 g / 800 g	250 g	
Mounting configuration	horizontal or vertical			
Working temperature	15 - 30 °C			
Interface	USB 3.0 or optional GigE converter	USB 3.0 / 10GigE	USB 3.0 or option. GigE converter	
Power consumption	3.1 W	3.6 W / 14 W	5 W	

OPTION

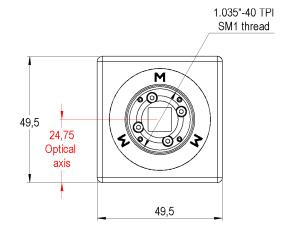
CAM SQUARED can be upgraded in option for wavefront sensing. In this case, in addition to the M^2 meter, you get access to a complete wavefront sensor with the following features (see HASO datasheets for more information):

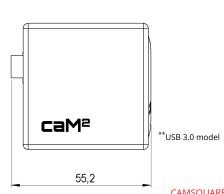
Repeatability: $< \lambda/200$ RMS

Absolute wavefront measurement accuracy: $\sim \lambda/100 \text{ RMS}$

Wavefront error measurement provides detailed quantitative knowledge of the cause of aberrations and beam quality.

DIMENSIONS (mm)**





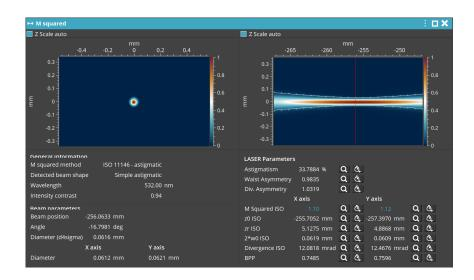
CAMSQUARED DATASHEET 2503

^{*}Subject to changes without further notice

SOFTWARE

WAVESQUARED

- + Optimized display of laser quality metrics
- + Beam pointing adjustment and stability measurement
- + Optional phase measurement extension for wavefront diagnostic and analysis (alignment, collimation, optical aberrations analysis and more than 150 features)
- + Optional SDK in C/C++, LabVIEW and Python



ACCESSORIES

+ Several mounting options are available, including adapters for the most common mechanical stages and magnetically coupled top and bottom plates, allowing to mount, remove, and replace CAM SQUARED with a high repeatability.

APPLICATION NOTES

+ M2 measurement with CAM SQUARED

CONTACT US

Imagine Optic Headquarters
18, rue Charles de Gaulle
91400 ORSAY · France
Phone +33 (0)1 64 86 15 60
sales@imagine-optic.com
www.imagine-optic.com

